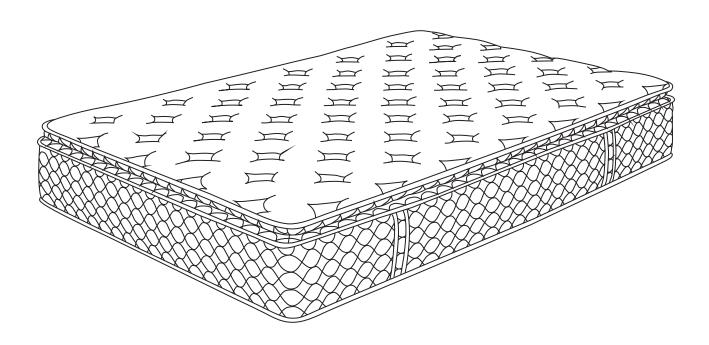



Version 1.0







Mattress

fantasticfurniture.com.au



## IMPORTANT: MATTRESS MAY EXPAND TO FULL SIZE QUICKLY. PLEASE READ INSTRUCTIONS CAREFULLY.

The longer your mattress has been compressed will determine how long it takes to decompress fully. This will vary from mattress to mattress. Therefore, for best results, please allow up to 48hrs for your mattress to fully recover before use.

# Looks like you've found your Fantastic!

We're thrilled you've chosen Fantastic Furniture to help create a home you'll love!



#### Love it? Share it!

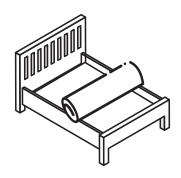
Fantastic buy! Share how it looks at home on Instagram for your chance to win a \$250 Fantastic Furniture Gift Card!

@fantasticfurniture



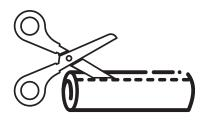
#### Step 1

Unbox the mattress in the bedroom.




#### Step 2

Carefully cut the sleeve along the tight side of the seam with scissors making sure not to cut the inner clear plastic sleeve (do not use a knife).



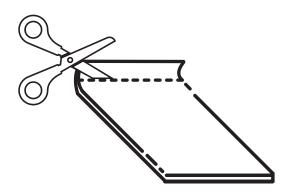
#### Step 3

Roll out the compressed mattress on to a clean, flat surface. Ensure the top of the mattress is facing up once unrolled.



#### Step 4

Carefully cut open the plastic bag along the edges. The mattress instantly begins to decompress. Remove the plastic bag.

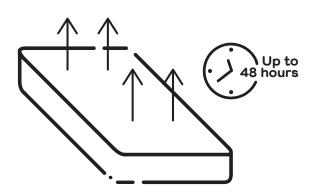


### Step 5

Allow mattress to fully expand. For best results, use on any clean, smooth rigid surface such as ensemble base or flat-slat bed.

Note: it might take up to 48 hours for the mattress to fully recover.

Please see care label affixed to mattress for full cleaning and care instructions.



#### **Job Complete!**

In the interest of our environment please dispose of all packaging thoughtfully.

